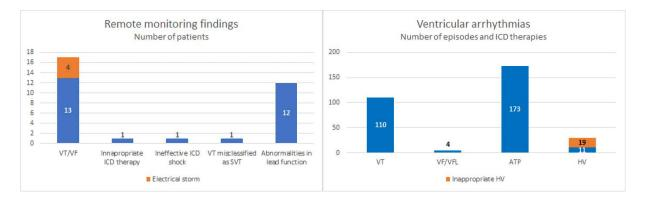
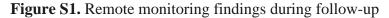
Kempa M, Sławiński G, Zieleniewicz P. Implementation of remote monitoring in patients implanted with T-ICD and S-ICD involved in a recall campaign: An excellent tool with insufficient availability. Kardiol Pol. 2023.

Please note that the journal is not responsible for the scientific accuracy or functionality of any supplementary material submitted by the authors. Any queries (except missing content) should be directed to the corresponding author of the article.





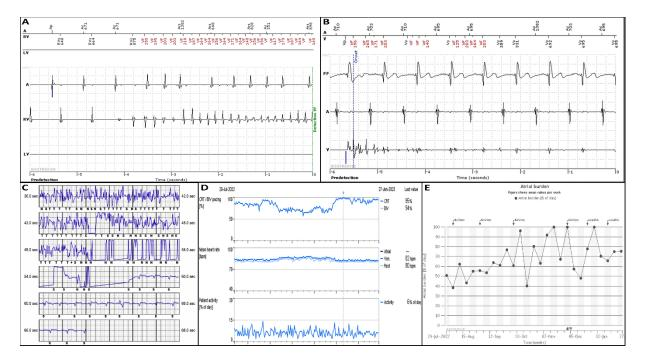


Figure S2. Examples of remote monitoring records presenting findings during follow-up. **A.** Self-limiting episode of ventricular fibrillation. **B.** Ventricular lead noises. **C.** Subcutaneous ICD lead noises. **D.** Insufficient percentage of biventricular pacing. **E.** Increasing atrial burden