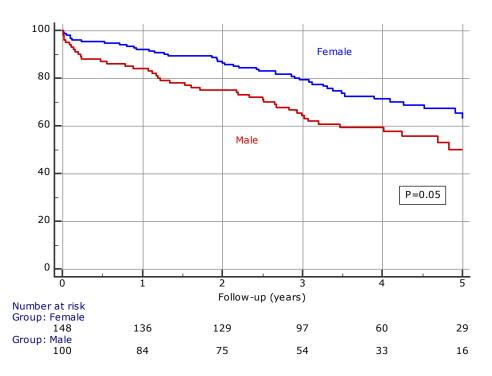
#### Supplementary material

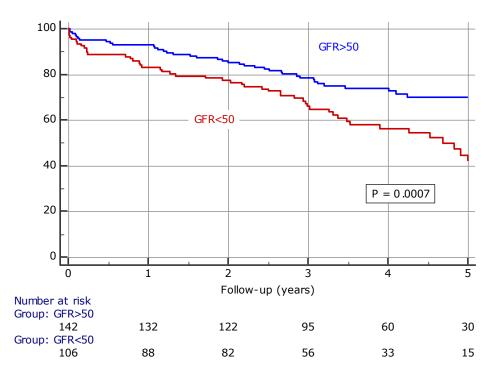
Dębiński M, Domaradzki W, Fil W, et al. Long-term outcomes of transcatheter self-expanding aortic valve implantations in inoperable and high surgical—risk patients with severe aortic stenosis: a single-center single-valve registry. Kardiol Pol. 2021; 79: 319-326. doi:10.33963/KP.15821

Please note that the journal is not responsible for the scientific accuracy or functionality of any supplementary material submitted by the authors. Any queries (except missing content) should be directed to the corresponding author of the article.



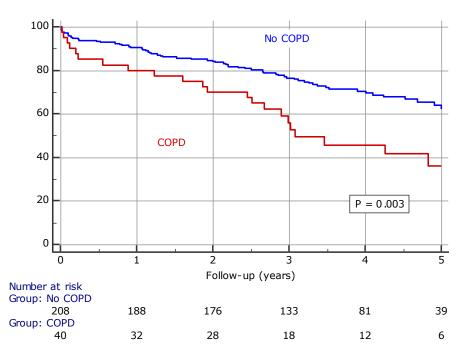
### Figure S1.

Kaplan-Meier's survival after transcatheter aortic valve implantation depending on the sex.



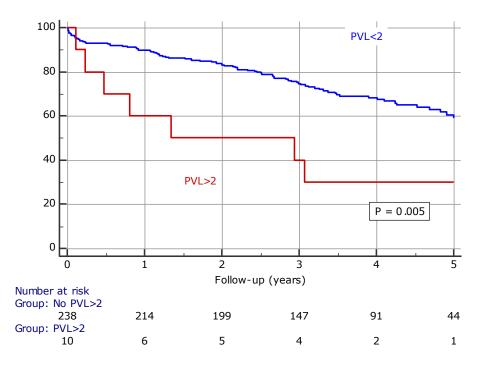
### Figure S2.

Kaplan-Meier`s survival after transcatheter aortic valve implantation depending on the renal function. GFR, Glomerular Filtration Rate.



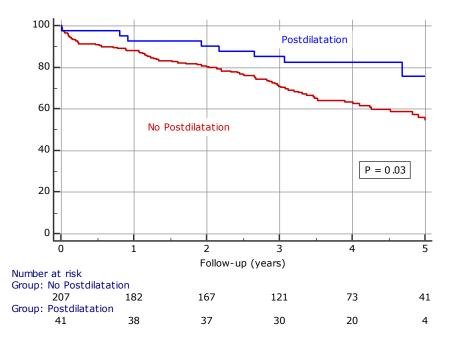
## Figure S3.

Kaplan-Meier`s survival after transcatheter aortic valve implantation depending on the presence of chronic obstructive pulmonary disease (COPD).



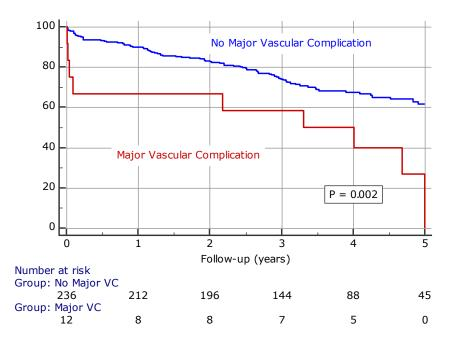
# Figure S4.

Kaplan-Meier`s survival after transcatheter aortic valve implantation depending on the presence of postprocedure paravalvular leak- PVL.



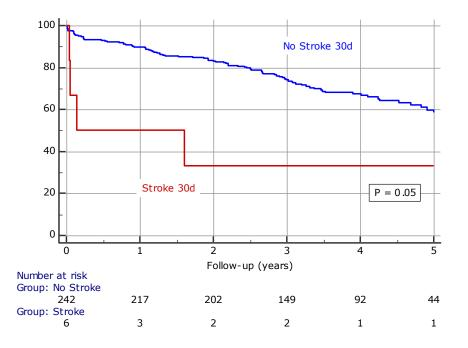
### Figure S5.

Kaplan-Meier's survival after transcatheter aortic valve implantation depending on balloon postdilatation during the procedure.



### Figure S6.

Kaplan-Meier's survival after transcatheter aortic valve implantation depending on the occurrence of major vascular complications during the procedure.



### Figure S7.

Kaplan-Meier's survival after transcatheter aortic valve implantation depending on the occurrence of stroke in 30 days after the procedure.